


30WQ15FN

Technical Data Data Sheet N0688, Rev. A



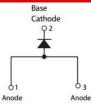
30WQ15FN SCHOTTKY RECTIFIER



Features

- Small foot print, surface mountable
- Low forward voltage drop
- High frequency operation
- Guard ring for enhanced ruggedness and long term reliability
- Green products in compliance with the ROHS directive
- Terminals finish: Tin Lead-free plated
- This is a Pb Free Device
- All SMC parts are traceable to the wafer lot
- Additional testing can be offered upon request

Circuit Diagram



Applications

- Disk drives
- Switching power supply
- Converters
- Free-Wheeling diodes
- Reverse battery protection
- Battery charging

Maximum Ratings@Tc = 25°C unless otherwise specified

Characteristics	Symbol	Condition	Max.	Units
Peak Repetitive Reverse Voltage Working Peak Reverse Voltage DC Blocking Voltage	V _{RRM} V _{RWM} V _R	-	150	V
Average Rectified Forward Current	IF (AV)	T _c =171°C, In DC	3.5	А
Peak One Cycle Non-Repetitive Surge Current	I _{FSM}	8.3ms, Half Sine pulse	84	А

Electrical Characteristics:

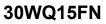
Characteristics	Symbol	Condition	Тур.	Max.	Units
Forward Voltage Drop*	V _{F1}	@ 3A, Pulse, T _J = 25 °C	0.77	0.83	V
	V _{F2}	@ 3A, Pulse, T _J = 125 °C	0.62	0.65	V
Reverse Current *	I _{R1}	$@V_R = rated V_{R,} T_J = 25 \circ C$	0.0009	1.00	mA
	I _{R2}	$@V_R = rated V_{R,} T_J = 125 \ ^{\circ}C$	0.2	5	mA
Junction Capacitance	Ст	@V _R = 5V, T _C = 25 °C f _{SIG} = 1MHz	147	200	pF
Typical Series Inductance	Ls	Measured lead to lead 5 mm from package body	5.0	-	nH
Voltage Rate of Change	dv/dt	-	-	10,000	V/μs

* Pulse width < 300 μ s, duty cycle < 2%

- China Germany Korea Singapore United States •
- http://www.smc-diodes.com sales@ smc-diodes.com •



Technical Data Data Sheet N0688, Rev. A





Thermal-Mechanical Specifications:

Characteristics	Symbol	Condition	Specification	Units
Junction Temperature	TJ	-	-40 to +175	°C
Storage Temperature	T _{stg}	-	-40 to +175	°C
Typical Thermal Resistance Junction to Case	R _{0JC}	-	1.5	°C/W
Approximate Weight	wt	-	0.39	g
Case Style		DPAK		

Ratings and Characteristics Curves

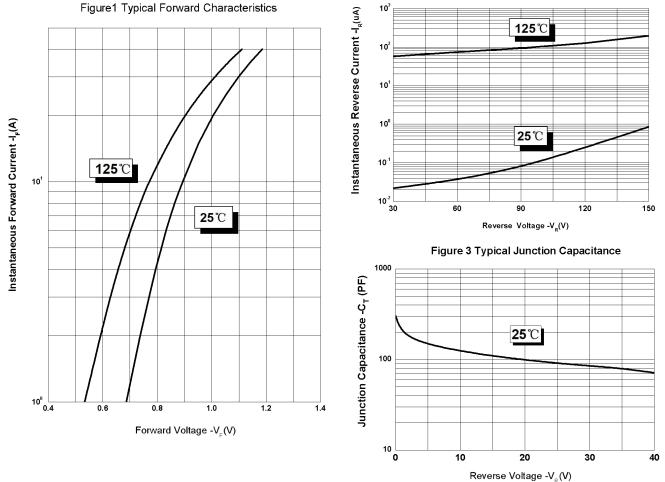


Figure 2 Typical Reverse Characteristics

China - Germany - Korea - Singapore - United States http://www.smc-diodes.com - sales@ smc-diodes.com -

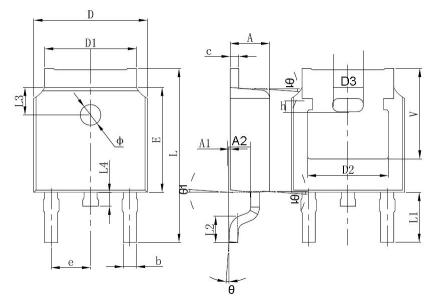


30WQ15FN

RoHS 🗭

Technical Data Data Sheet N0688, Rev. A

Mechanical Dimensions DPAK



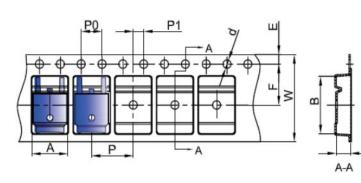
The outline from different package houses may have slight differences. So the outline above is just schematic. The dimensions are controlled per specifications.

Ordering Information

Device	Package	Shipping
30WQ15FN	DPAK (Pb-Free)	2500pcs / reel
30WQ15FNTR	DPAK (Pb-Free)	2500pcs / reel

For information on tape and reel specifications, including part orientation and tape sizes, please refer to our tape and reel packaging specification.

Carrier Tape & Reel Specification DPAK



SYMBOL	Millimeters		
STWIDOL	Min.	Max.	
Α	6.80	7.00	
В	10.40	10.60	
С	2.60	2.80	
d	Φ1.45	Φ1.65	
E	1.65	1.85	
F	7.40	7.60	
P0	3.90	4.10	
Р	7.90	8.10	
P1	1.90	2.10	
W	15.90	16.30	

• China - Germany - Korea - Singapore - United States •

• http://www.smc-diodes.com - sales@ smc-diodes.com •

Symbol	Dimensions in millimeters			
- ,	Min.	Typical	Max.	
A	2.18	-	2.39	
A1	-	-	0.13	
b	0.64	-	0.89	
С	0.46	-	0.89	
D	6.35	-	6.73	
D1	4.95	-	5.46	
D2	4.32	-	-	
E	5.97	6.1	6.22	
е		2.29BSC	-	
L	9.4	-	10.41	
L1		2.90 REF.		
L2	1.4	1.52	1.78	
L3		1.60 REF.		
L4	-	-	1.02	
Φ	1.1	-	1.3	
Θ	0°	-	10°	
V	5.21	-	-	

Marking Diagram



Where XXXXX is YYWWL

30 W Q

15

FN

YΥ

L

SSG

WW

= Forward Current (3A)	
= Configuration	
= Device Type	
21 VI	

- = Reverse Voltage (150V)
- = Package type = SSG


= Year

= Week = Lot Number

Cautions: Molding resin Epoxy resin UL:94V-0



Technical Data Data Sheet N0688, Rev. A





DISCLAIMER:

1- The information given herein, including the specifications and dimensions, is subject to change without prior notice to improve product characteristics. Before ordering, purchasers are advised to contact the SMC Diode Solutions sales department for the latest version of the datasheet(s).

2- In cases where extremely high reliability is required (such as use in nuclear power control, aerospace and aviation, traffic equipment, medical equipment, and safety equipment), safety should be ensured by using semiconductor devices that feature assured safety or by means of users' fail-safe precautions or other arrangement.

3- In no event shall SMC Diode Solutions be liable for any damages that may result from an accident or any other cause during operation of the user's units according to the datasheet(s). SMC Diode Solution assumes no responsibility for any intellectual property claims or any other problems that may result from applications of information, products or circuits described in the datasheets.
4- In no event shall SMC Diode Solutions be liable for any failure in a semiconductor device or any secondary damage resulting from use at a value exceeding the absolute maximum rating.

5- No license is granted by the datasheet(s) under any patents or other rights of any third party or SMC Diode Solutions.
 6- The datasheet(s) may not be reproduced or duplicated, in any form, in whole or part, without the expressed written permission of SMC Diode Solutions.

7- The products (technologies) described in the datasheet(s) are not to be provided to any party whose purpose in their application will hinder maintenance of international peace and safety nor are they to be applied to that purpose by their direct purchasers or any third party. When exporting these products (technologies), the necessary procedures are to be taken in accordance with related laws and regulations..

http://www.smc-diodes.com - sales@ smc-diodes.com -